

Measure RR Equity Program and Small Business Update

March 14, 2019

### **Economic Opportunity Programs**





### SMALL BUSINESS PROGRAM (SB)

 Provides a preference to SB prime bidders or prime bidders who meet the SB Subcontractor Participation Goal.



### NON-DISCRIMINATION PROGRAM FOR SUBCONTRACTING (ND)

• Seeks to ensure that prime contractors do not discriminate in their selection of subcontractors.



### Disadvantaged Business Enterprise (DBE)

• Race/gender conscious and neutral strategies to help DBEs gain opportunities at BART on USDOT funded contracts.

### **Measure RR Update – Project Status**



Program	\$ Millions	Total # Projects	# Projects in Planning	# Projects in Design	# Projects in Bid/Award	# Projects in Construction	# Projects Completed
Renew Track	\$625	21	8	4	2	5	2
Renew Power Infrastructure	\$1,225	25	0	15	1	8	1
Repair Tunnels & Structures	\$570	22	2	11	3	6	0
Renew Mechanical	\$135	7	0	5	1	1	0
Replace Train Control/Increase Capacity	\$400	1	0	0	1	0	0
Renew Stations	\$210	3	0	0	2	1	0
Expand Safe Access to Stations	\$135	21	3	12	1	5	0
Design/Engineer to Relieve Crowding	\$200	8	3	3	2	0	0
Total	\$3,500	108	16	50	13	26	<b>3</b> <sup>3</sup>

# Measure RR Update- Small Business




Program	Total RR Commitment	Total RR SB Commitment	SB Commitment %	# of SB Contracts
Renew Track	\$47,199,550	\$11,465,412	24%	52
Renew Power	\$144,213,145	\$76,384,823	53%	139
Repair Tunnels & Structures	\$71,985,785	\$12,876,543	18%	47
Renew Mechanical	\$14,547,320	\$2,277,635	16%	25
Replace Train Control/Increase Capacity	\$3,578,654	\$255,358	7%	6
Renew Stations	\$23,593,863	\$2,761,586	12%	18
Expand Safe Access to Stations	\$5,312,061	\$1,793,726	34%	52
Design/Engineer to Relieve Crowding	\$5,723,106	\$1,509,231	26%	13
Total	\$316,153,485	\$109,324,314	35%	352

Notes: All amounts are based on RR fund percent only. Amounts are updated to February 21, 2019. Includes formal contracts only; does not include informal purchases or work performed by BART's own forces. SB totals include DBEs, MSBEs, SBs, and LSBs. Sources: RR commitments are based on RR Requisitions report, Procurement Sealed Bids Report and PeopleSoft Work Plans application. RR% for each project is based on Financial Analysts' report, RR Funds / Total 4 Project Budget. Payments based on PeopleSoft and VPT.

### **Target Areas for Business Growth**



- Traction Power
- 34.5 KV AC Cable Replacement
- Fiber Optic Cables



### **Presenters**





Assistant General Manager Design & Construction

Phone: 510.464.7592 Email: <u>CHolmes@bart.gov</u> Department Manager Office of Civil Rights

Phone: 510.464.7194 Email: <u>MWiggin@bart.gov</u> 6

# Upcoming Construction Contracts To Be Advertised (through 2019)



Project	Anticipated Advertisement Period	Est. Value (\$ millions)
Safety Barrier Maintenance of Way	Now	\$1
Station Emergency Lighting (re-bid)	2019 – Qtr 2	\$11
Powell Station Modernization	2019 – Qtr 2	\$10
Embarcadero Elevator	2019 – Qtr 2	\$8
eBART Yard Facility Canopy	2019 – Qtr 2	\$0.7
eBART Surface Parking Lot	2019 – Qtr 2	\$9
Bike Station at Embarcadero & Civic Center	2019 – Qtr 2	\$0.6
	Subtotal	\$40.3

# Upcoming RFP's/RSOQ's Contract Awards (through 2020)



Project	Anticipated Advertisement Period	Est. Value (\$ millions)	Economic Opportunity Program
Train Control CM	2019 – Qtr 3	\$75	DBE/SBE
Train Control DSDC	2019 – Qtr 3	\$75	DBE/SBE
Sustaining Architecture	2019 – Qtr 4	\$9	MSBE
Sustaining CM	2020 – Qtr 1	\$9	MSBE
Sustaining Systems Eng	2020 – Qtr 3	\$12	DBE/SBE
Sustaining Facilities Eng	2020 – Qtr 3	\$6	MSBE
	Total	\$186	

# Upcoming Construction Contract Awards (through 2019)

Project	Anticipated Advertisement Period	Est. Value (\$ millions)
Downtown SF Canopies	2019 – Qtr 3	\$60
ROW Fence Replacement	2019 – Qtr 3	\$2
TCMP Enabling Works (Switch Mach/Cable)	2019 – Qtr 4	\$25
Sewage Pump Replacement	2019 – Qtr 4	\$6
34.5 kV Cable (Oakland to Union City)	2019 – Qtr 4	TBD
34.5 kV Cable (Ashby to Richmond)	2019 – Qtr 4	TBD
Platform Screen Doors (Pilot at 12 <sup>th</sup> St)	TBD	TBD
	Total	\$TBD

## Recent On Call Professional Services - CM Issued June 2018, Avg. 43% SBE Commitment



- AECOM/Cooper Pegueda Management, JV, Oakland
- Allen Group/Vali Cooper, JV, San Francisco
- Ghirardelli Associates, Inc., Oakland
- HDR, Walnut Creek
- Jacobs, Oakland
- Parsons Transportation Group, Oakland
- PGH Wong, San Francisco
- PreScience, Oakland

Recent On Call Professional Services – GEC Issued February 2019, Avg. 30% SBE Commitment

- AECOM, Oakland
- HDR, Walnut Creek
- HTNB/FMG, a JV, Oakland
- Jacobs, Oakland
- Parsons Transportation Group, Oakland
- PGH Wong, San Francisco
- T.Y. Lin/Transit Systems Engineering, a JV, Oakland
- WSP, San Francisco





# Check out our Procurement Portal

#### https://www.bart.gov/procurement

**BART Procurement is made up of 2 Divisions: Contracting and Purchasing.** 

The Contracting Division handles Services and Construction.

The Purchasing Division handles Commodities.

Contracts Division Oji Kanu <u>okanu@bart.gov</u> 510-464-6554 Purchasing Division Detra Dillon <u>ddillion@bart.gov</u> 510-464-6371

### Agenda



1. INTRODUCTION

6. RECENT ON CALL PROFESSIONAL SERVICES

2. FACTS & FIGURES

**3. MEASURE RR UPDATE** 

7. UPCOMING CONSTRUCTION CONTRACTS

8. UPCOMING RFP'S/RSOQ'S

4. TCMP UPDATE9. ECONOMIC OPPORTUNITY PROGRAMS

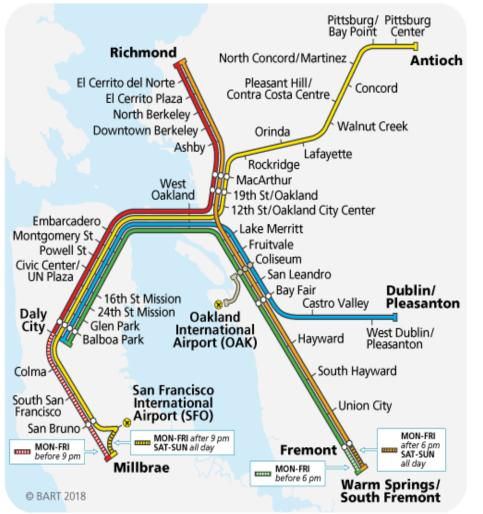
5. VTA/BART UPDATE

**10. PROCUREMENT PORTAL** 

### **Facts & Figures**



- Elected Board of Directors 9 districts
- 5 Counties:
  - Alameda, Contra Costa & San Francisco
  - Serves San Mateo, and soon Santa Clara
- 112 total miles
- 5 lines + Oakland Airport Line
- 48 stations
- 49,000 parking spaces
- Farebox recovery: 64%



### Measure RR Update: Safe Station Access & Crowd Relief





### Station Access Program: \$135M Total

### Relieve Crowding Program: \$200M Total

### **Train Control Modernization Project** (TCMP) Update





**Core Capacity Program Big 4 Capital Projects** 



Fleet of the Future \$1,652M 425 more vehicles (1,200 total)

\$2,584M Fleet Replacement Underway 775 vehicles

**Traction Power** \$104M 5 new substations



bö

Train Control Modernization \$1.15B

> Hayward Maintenance Complex <sup>\$581M</sup>

Hayward

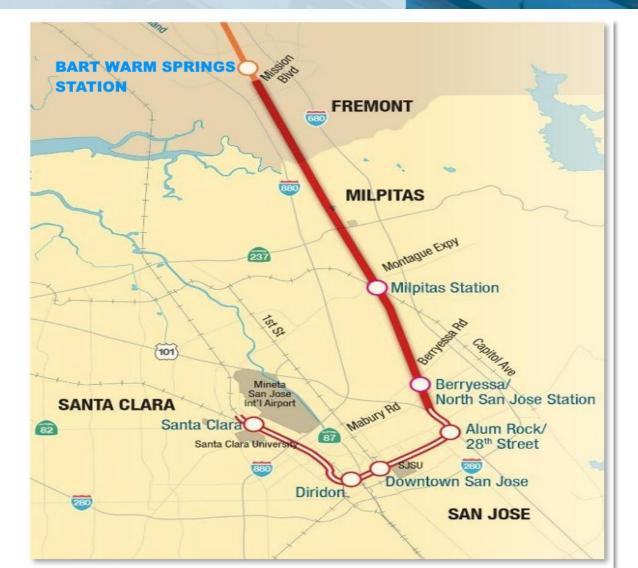
Chapel of the

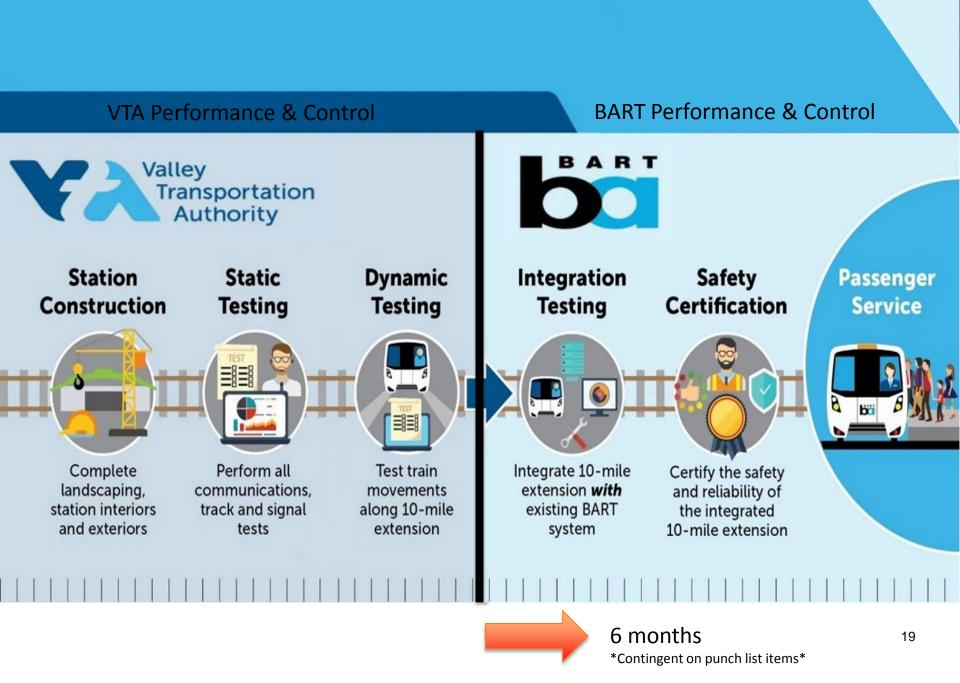
Chines Cerr

# **VTA's BART Silicon Valley Extension**



- Phase I \$2.4B Project
  - 10 miles
  - 2 stations
  - Opening late 2019 (per VTA)
- Phase II \$4.7B Project
  - 6 miles
  - 4 Stations
  - Yard Facility (200-car storage
  - Opening 2026 (per VTA)







# **Questions?**