<u>Prohibition Order Statistics</u> (From April 1, 2023 to April 30, 2022)

Crime	Description	Prohibition Orders Issued	Percentage	In- Custody	Citations
664/187 PC	Attempt Murder	1		1	
215 PC	Carjacking				
211 PC 664/211/212.5 PC	Robbery/ Attempt Robbery	2		2	
241/243/422/415(3) PC	Assault/Battery/Threats to Station Agents				
243/422 PC	Battery/Threats to Train Operator				
243/422 PC	Battery/Threats to System Service or Other				
243(b)/69/422PC	Battery/Threats to Officer	5		5	
243(e)(1) PC	Domestic Battery	1		1	
273.5 PC	Domestic Battery– Corporal Injury				
243.3/243d/422 PC	Battery/Threats to Patron	7		7	
243.4/288 PC	Sexual Battery	1		1	
245 PC	Assault with Deadly Weapon	2		2	
273d(a) PC/ 243a(b) PC	Child Abuse/ Endangerment				
314 PC	Indecent Exposure	1		1	
417 PC	Brandishing Weapon	1		1	
647(a) PC	Lewd Conduct	2		1	1
11352/11360 H&S	Narcotic Sales				
148 PC ;/ 237 PC	Resisting Arrest/ False Imprisonment				
369 I PC	Prohibition Order Violation	1		1	
Total		24		23	1

Crime	Description	Arrests	Prohibition Appeals	Mental Illness *	Transient	Juvenile (<18)
664/187 PC	Attempt Murder	1				
215 PC	Carjacking					
211 PC 664/211/212.5 PC	Robbery/ Attempt Robbery	2				
243/422 PC	Battery/Threats to Station Agent					
243/422 PC	Battery/Threats to Train Operator					
243/422 PC	Battery/Threats to System Service or Other					
243(b)/69/422 PC	Battery/Threats to Officer	5				
243(e)(1) PC	Domestic Battery	1			1	
273.5 PC	Domestic Battery– Corporal Injury					
243.3 PC/ 422 PC	Battery/Threats to Patron	7		2		
243.4/288 PC	Sexual Battery	1				
245 PC	Assault w/ Deadly Weapon	2				
487(c) PC	Theft from Person					
314 PC	Indecent Exposure	1			1	
417 PC	Brandishing Weapon	1				
647(A) PC	Lewd Conduct	1				
11352/11360 H&S	Sales of Illegal Narcotics					
148 PC ;/ 237 PC	Resisting Arrest/ False Imprisonment					
369 I PC	Prohibition Order Violation	1			1	
Total		23		2	3	

Crime Classification	Prohibition Orders Issued
Felony	10
Misdemeanor	14
	24

Gender	Prohibition Orders Issued
Male	20
Female	4
	24

Ethnic Background	Prohibition Orders Issued
Black	17
Hispanic	4
Other	2
White	1
	24

Age	Prohibition Orders Issued
17 & Under	0
18 to 25	6
26 to 35	10
36 to 45	5
46 to 55	2
56 +	1
	24

Age/Ethnic Background	Black	Hispanic	Other	White
17 & Under	0	0	0	0
18 to 25	2	3	0	1
26 to 35	8	0	2	0
36 to 45	4	1	0	0
46 to 55	2	0	0	0
56 +	1	0	0	0
	17	4	2	1
	(%)**	(%)**	(%)**	(%)**

Month	Prohibition Orders Issued
January	22
February	33
March	27
April	24
May	
June	
July	
August	
September	
October	
November	
December	
Year to date total =	106

Zone	Prohibition Orders Issued
Zone 1 (Oakland)	5
Zone 2R (Berkeley & West Contra Costa County)	2
Zone 2C (East Contra Costa County)	6
Zone 3 (South Alameda County)	6
Zone 4 (San Francisco County)	4
Zone 5 (San Mateo County)	0
Zone 6 (Santa Clara County)	1
	24

Station	Zone	Prohibition Orders
12 th Street (Oakland)	1	1
16 th Street (San Francisco)	4	
19 th Street (Oakland)	1	
24 th Street (San Francisco)	4	1
Antioch - ATS	2c	1
Ashby (Berkeley) – AHS	2r	
Balboa Park (San Francisco) – BPS	4	
Bay Fair (San Leandro) – BFS	3	2
Berkeley - BES	2r	
Berryessa – BYS	6	1
Castro Valley – CVS	3	1
Civic Center (San Francisco) – CCS	4	1
Coliseum (Oakland) – COS	1	_
Colma – CLS	5	
Concord - CDS	2c	1
Daly City – DCS	5	-
Dublin Pleasanton – DPS	3	
El Cerrito Del Norte – CNS	2r	2
El Cerrito Plaza – CPS	2r	2
Embarcadero (San Francisco) – EMS	4	1
Fremont - FMS	3	1
Fruitvale (Oakland) – FVS	1	
Glen Park (San Francisco) - GPS	4	
Hayward – HAS	3	2
Lafayette – LFS	2c	1
Lake Merritt (Oakland) – LMS	1	2
MacArthur (Oakland) – LIVIS	1	<u>2</u>
Millbrae – MBS	5	
Milpitas – MPS	6	
Montgomery Street (SF) – MOS	4	
North Berkeley – NBS	2r	
North Concord – NCS	21 2c	
Orinda - ORS	20 20	
		1
Pittsburg – PBS Pleasant Hill – PHS	2c	1
	2c	2
Powell Street (San Francisco) – PPS Richmond – RIS	4 2r	۷
Rockridge - ROS	2c	
San Bruno – SBS	5 3	1
San Leandro – SLS		1
South Hayward – SHS	3	
South San Francisco – SSS	5	
Union City – UCS	3	
Walnut Creek – WCS	2c	2
Warm Springs – WSS	3	
West Dublin – WDS	3	
West Oakland – OWS	1	1
San Francisco Airport (SFO)	5	
Other BART Property (P&R)		
Total Stations		24

Public Utilities Code Section 99171(a) (1) (A)

There have been 0 violations during this month. No subjects were cited on three separate occasions for the violations, within a period of 90 consecutive days.

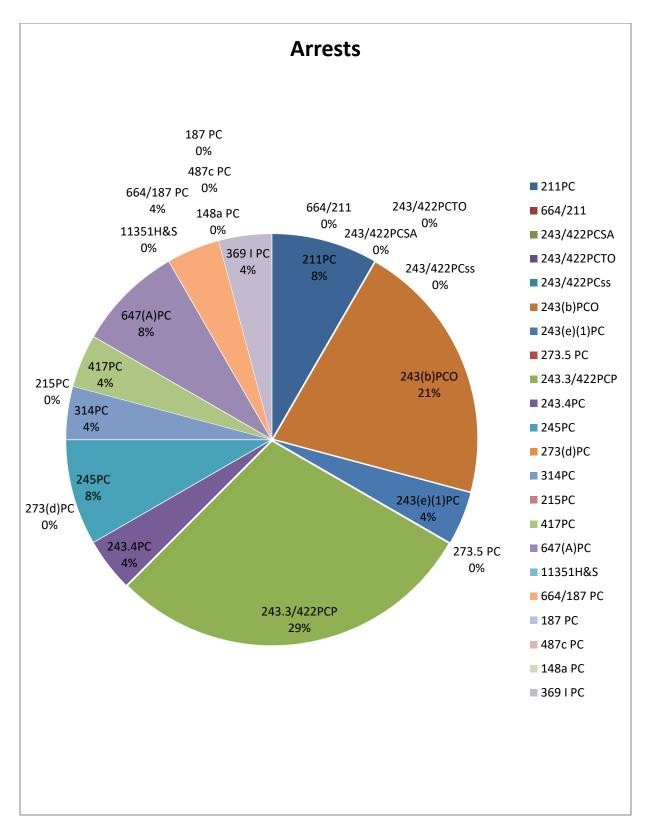
Violation	Description	Number of Violations
640(d)(1) PC	Willfully Disturbing Others	0
640(d)(4) PC	Blocking Free Movement	0
Total		0

* In all cases involving mental illness issues, subjects are transported to and evaluated at a psychiatric facility prior to being booked at the jail or cited.

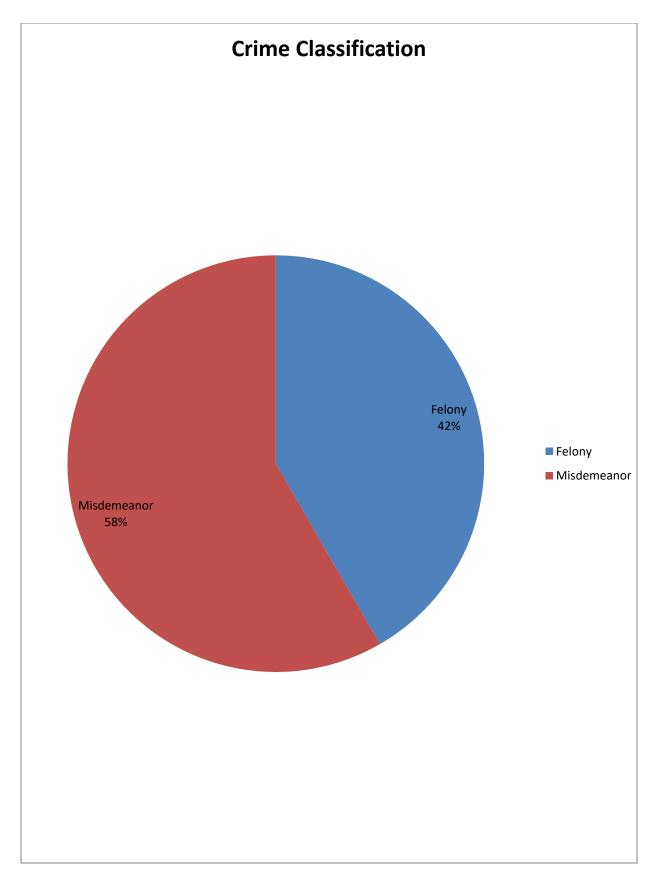
** Percentages rounded to nearest quarter of a percent - .25

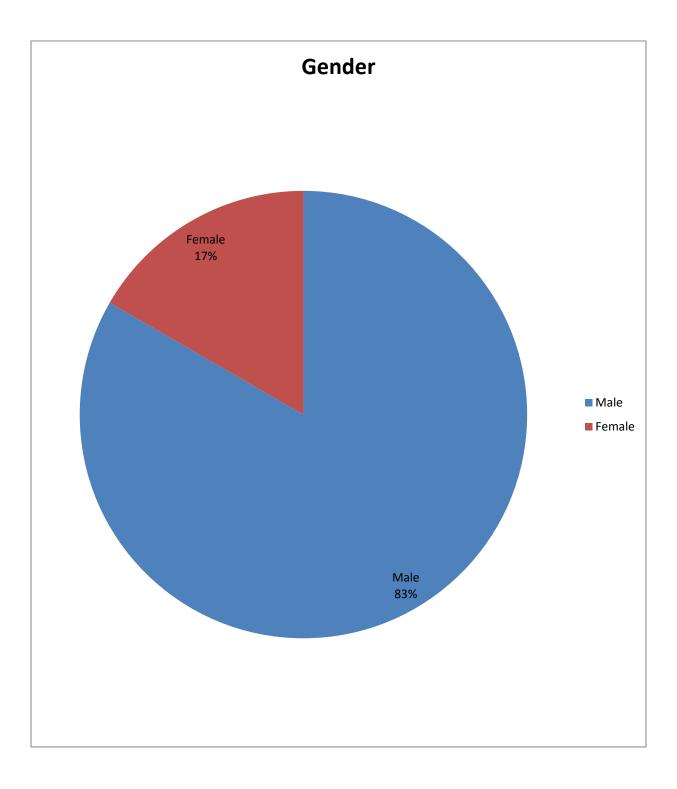
: Not a qualifying offense

Top 5 Stations for Part I Crime		
Arrests and Citations		
Felony		<mark>Not Available</mark>
Misdemeanor		<mark>Not Available</mark>
Arrest by Citation		<mark>Not Available</mark>
Fare Evasion		<mark>Not Available</mark>
Total Commendations Written		<mark>Not Available</mark>
Total Calls to ISRC (Dispatch)		<mark>Not Available</mark>
Total phone calls, 911 call, events	Total Phone calls answered by	
created	ISRC	<mark>Not Available</mark>
	Total 911 Calls	Not Available
Field Interview Cards		Not Available

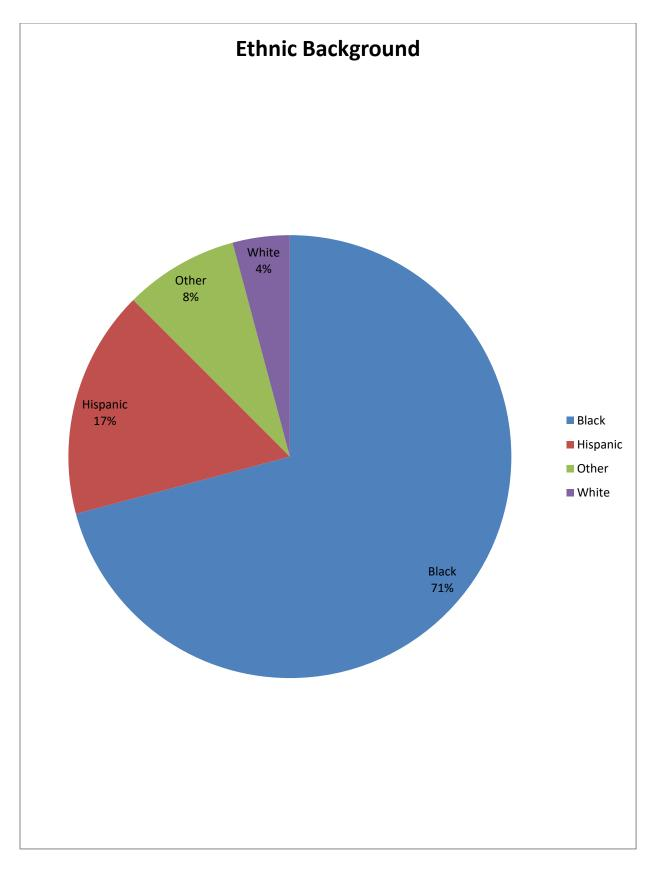


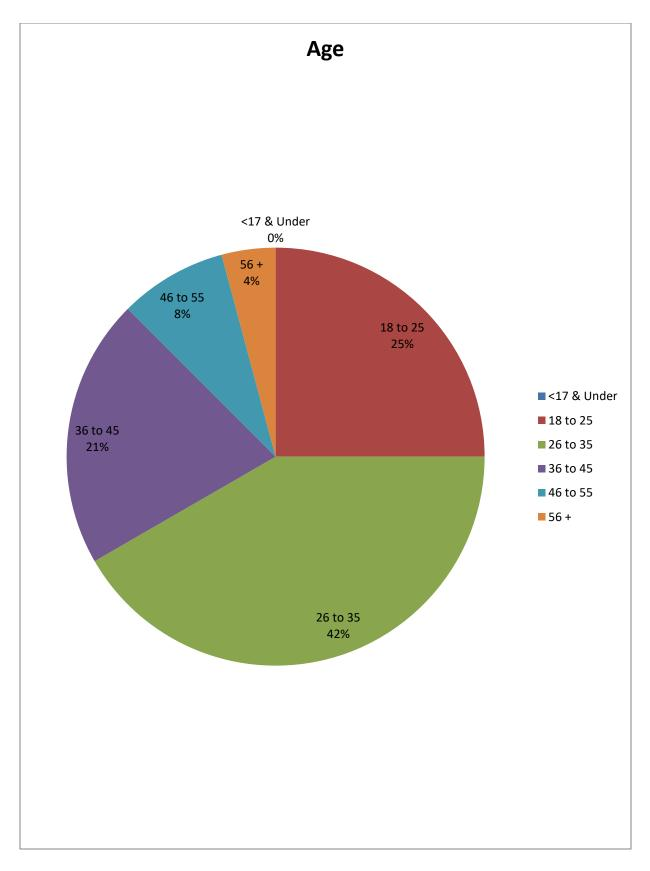
AB730 Violation Statistics April (2023)

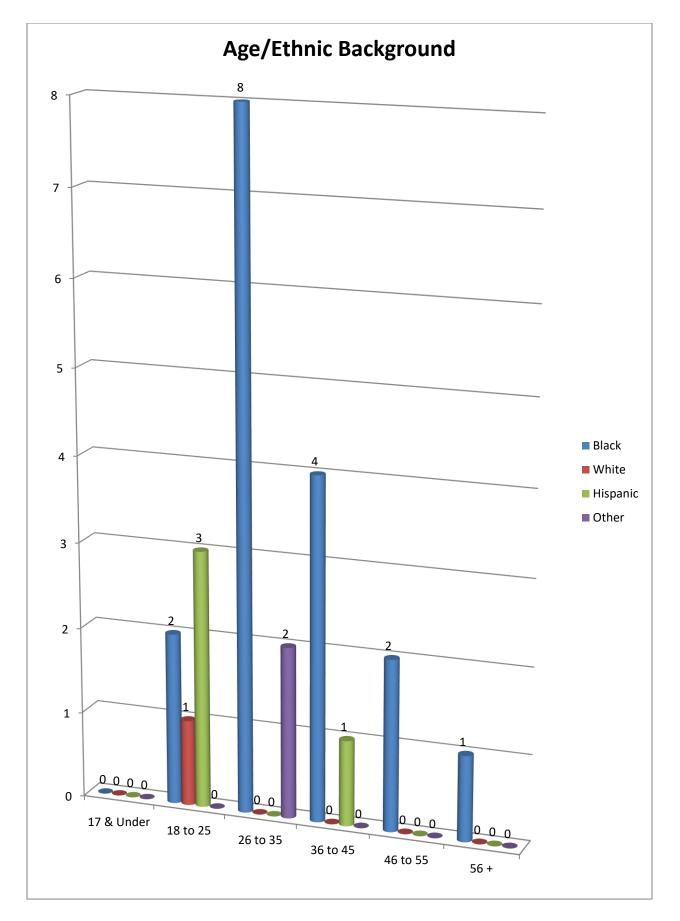




AB730 Violation Statistics April (2023)







AB730 Violation Statistics April (2023)

